

Project	
Item	
Quantity	
CSI Section 11400	
Approval	
Date	
Dute	

### Models

Avenger® HT



## Standard Features

- Automatic fill
- Push button start
- Labyrinth type door design
- · Automatic pumped drain for floor and wall drain installations
- Pre-installed water pressure regulator
- Stainless steel wash pump
- · Electromechanical components
- · Manual override for extended wash and deliming
- Simplified controls allow easy access for operation and service
- · Door safety switch
- One (1) each peg and combination rack included
- Above water scrap basket
- Built-in chemical pumps for detergent and rinse aid

## **Mandatory Specs**

Specify voltage

## **Options**

- ☐ Water Hammer Arrestor
- ☐ Back Panel
- ☐ Drain Quench System
- 480V Electrical
- ☐ Scale Prevention System (SPS)
- ☐ Replacement Cartridges for SPS (2-pack)
- ☐ Tie Down

#### Accessories

- ☐ 36-Compartment Rack
  - 4-1/8" tall (105 mm)
  - 5-5/8" tall (143 mm)
- 7" tall (178 mm) ☐ Combination Rack
- ☐ Peg Rack
- ☐ Machine Stand
  - ☐ 6" (152 mm) high
  - □ 18" (457 mm) high

# Specifications

Uses 1.1 gallons (4.2 liters) of water per rack Uses 26.4 gallons (99.9 liters) of water per hour

Cleans 24 racks per hour

Two-minute automatic cycle

Powerful 3/4 hp wash pump motor

Built-in booster heater

Fresh water rinse eliminates wash water contamination

Air insulated between body and stainless steel housing

Sani-Sure<sup>™</sup> feature assures proper rinse water temperature

304 stainless steel construction

Unique timer allows the machine to be customized for extended cycle times

#### Notes:

A vent hood is not recommended above the Jackson Avenger® HT as it does not produce excessive vapors. Always check with the local building code to know what type of ventilation is required for commercial dish machine installations in your area.

Normal operation of the Avenger HT® generates steam that may escape from the door. Materials such as wood laminate. veneers, etc. are unsuitable for use in areas exposed to dishwasher steam and detergents. Stainless steel or other moisture-resistant shields are recommended for surfaces adjacent to Avenger HT® sides and top.



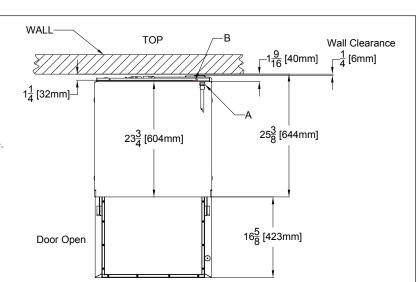


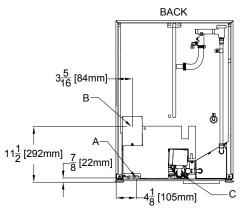


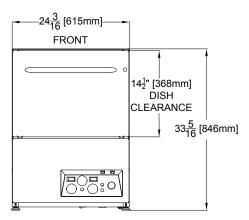
#### LEGEND:

- A Water Inlet 1/2" Female Pipe Thread, 2 1/2" AFF (Connect to a true 1/2" ID water line)
- B Electrical Connection
- C Drain Connection 10' coiled drain hose. Shipped inside machine. Must be installed no more than 24" AFF.

All dimensions from floor can be increased 1" with adjustable feet supplied.







	MACHINE DIMENSIONS			WALL	SHIPPING INFORMATION						
MODEL NO.	INSIDE CLEARANCE HEIGHT	INSIDE CLEARANCE WIDTH	INSIDE CLEARANCE DEPTH	DOOR OPEN DEPTH	CLEARANCE	WEIGHT	CLASS	CUBE	HEIGHT	WIDTH	DEPTH
Avenger® HT	14-1/2" (368 mm)	20" (508 mm)	20" (508 mm)	42" (1067 mm)	1/4" (6 mm)	248 lbs (112 kg)	92.5	23.3 cu. ft.	42" (1067 mm)	33" (838 mm)	29" (737 mm)

APPROXIMATE TOTAL AMP LOADS	
208/60/1	32.2
230/60/1	35.7

ATE TOTAL AMP LOADS		OPERATING CAPACITY
	32.2	Racks per Hour
	35.7	Dishes per Hour
		Glasses per Hour

wasn rump	3/4 HP
WATER REQUIREMENTS	
Gallons per Rack	1.1 gal (4.2 L)
Gallons per Hour	26.4 gal (99.9 L)
Flow Pressure (PSI)	15 - 25
Waterline Size (IPS)	1/2"
Drainline Size (OD)	1-3/8"

OPERATING CYCLE	
Wash Cycle (seconds)	82
Drain Time (seconds)	28
Rinse Cycle (seconds)	10
Total Cycle (seconds)	120

OPERATING TEMPERATURES	
Wash	150° F (65.6° C)
Rinse	180° F (82.2° C)

# Jackson WWS, Inc.

HOW TO SPECIFY: Avenger® HT

WASH PUMP MOTOR

Shipping Address: 6209 North U.S. Highway 25E, Gray, KY 40734 Mailing Address: P.O. Box 1060, Barbourville, KY 40906 Telephone: 888-800-5672 • Fax: 606-523-1799 Email: info@jacksonwws.com 07610-003-34-02 [07/26/13]

www.jacksonwws.com

24 600 864